# Industrial Waste Heat to Power Applications and Market Trends

August 20, 2020









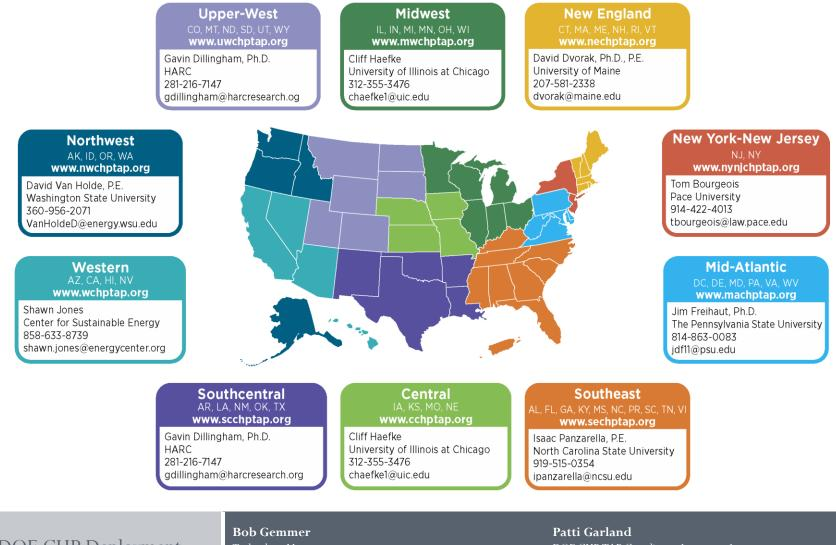
# Agenda

- CHP TAPs Overview
- Waste Heat to Power Technologies Overview
- Waste Heat to Power Market Potential
- Case Studies
- Working with the CHP TAPs
- Q&A





### **DOE CHP Technical Assistance Partnerships (CHP TAPs)**



DOE CHP Deployment Program Contacts www.energy.gov/CHPTAP

Technology Manager Office of Energy Efficiency and Renewable Energy U.S. Department of Energy Bob.Gemmer@ee.doe.gov DOE CHP TAP Coordinator [contractor] Office of Energy Efficiency and Renewable Energy U.S. Department of Energy Patricia.Garland@ee.doe.gov



# DOE CHP Technical Assistance Partnerships (CHP TAPs)

#### End User Engagement

Partner with strategic End Users to advance technical solutions using CHP as a cost effective and resilient way to ensure American competitiveness, utilize local fuels and enhance energy security. CHP TAPs offer fact-based, non-biased engineering support to manufacturing, commercial, institutional and federal facilities and campuses.

#### Stakeholder Engagement

Engage with strategic Stakeholders, including regulators, utilities, and policy makers, to identify and reduce the barriers to using CHP to advance regional efficiency, promote energy independence and enhance the nation's resilient grid. CHP TAPs provide fact-based, non-biased education to advance sound CHP programs and policies.



As leading experts in CHP (as well as microgrids, heat to power, and district energy) the CHP TAPs work with sites to screen for CHP opportunities as well as provide advanced services to maximize the economic impact and reduce the risk of CHP from initial CHP screening to installation.





www.energy.gov/chp




# **WHP Overview**





### CHP Recaptures Heat of Generation, Increasing Energy Efficiency, and Reducing GHGs





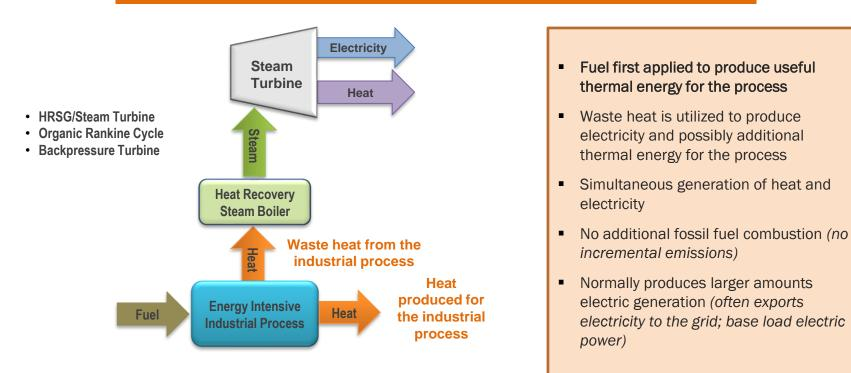


### Defining Combined Heat & Power (CHP)

The on-site simultaneous generation of two forms of energy (heat and electricity) from a single

fuel/energy source

#### Waste Heat to Power CHP (also referred to as Bottoming Cycle CHP or Indirect Fired CHP)







# Main Sources of Waste Heat

- Waste Heat from a Thermal Process
- Waste Heat from a Mechanical Drive
- Waste heat from other systems



Port Arthur Steam Energy/Oxbow Corp, Texas



Northern Boarder Pipeline, North Dakota

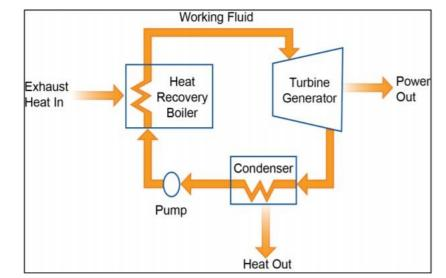




## WHP Power Generation Technology

### Rankine Cycle

- Steam Rankine Cycle (SRC)
- Organic Rankine Cycle (ORC)
- Back Pressure Steam Turbine
- Emerging Technologies
  - Kalina Cycle
  - Thermoelectric Generation
  - Piezoelectric Power Generation
  - Thermionic Generation
  - Stirling Engine
  - Steam Engine



Source: Waste Heat to Power Systems - EPA 2012

Source: ORNL Waste Heat to Power Market Assessment 2015





## **Benefits of WHP**

- Utilize heat from existing thermal processes, which would otherwise be wasted to produce electricity.
- Important resource for vastly increasing industrial energy efficiency.
- Improving the competitiveness of the U.S. industrial sector.
- Providing a source of pollution-free power.



Port Arthur Steam Energy/Oxbow Corp.





# **Technical Factors to Consider**

- Is the waste heat source a gas or a liquid stream?
- What is the availability of the waste heat—is it continuous, cyclic, or intermittent?
- What is the load factor of the waste heat source—are the annual operating hours sufficient to amortize the capital costs of the WHP system?
- Does the temperature of the waste stream vary over time?
- What is the flow rate of the waste stream, and does it vary?
- Is the waste stream at a positive or negative pressure, and does this vary?
- What is the composition of the waste stream?
- Are there contaminants that may corrode or erode the heat recovery equipment?

Source: Waste Heat to Power Systems – EPA 2012





## **Economic Factors to Consider**

### Waste heat recovery options

- Uses with other thermal processes or power generation?
- Cost of Grid Electricity
- Integration of WHP
  - Site Factors to Consider
- Availability of Financial Incentives





# **WHP Markets**





### Waste Heat to Power CHP Technical Potential

- According to the CHP Installation Database, there are 105 operational WHP systems with 813 MW of capacity (data as of June 30, 2020).
- Estimated 7.6 GW of remaining WHP technical potential in the U.S. (2016)
  - Process to determine WHP technical potential:
    - Identified target markets based on electric consumption and waste heat data
    - Quantified the number of target facilities
    - Estimated WHP potential MW electric capacity, based on waste heat quality and electric load
- The top sectors are those with large waste heat streams available for capture at temperatures conducive to generating electric power
  - 98% of all WHP potential is found in four sectors:
    - Petroleum refining
    - Primary metals
    - Stone/Clay/Glass
    - Oil/gas extraction
- WHP potential found in 48 states
- Most potential for new WHP in Texas, Louisiana, and California

Sources: "Combined Heat and Power (CHP) Technical Potential in the United States", March 2016, energy.gov/chp-potential





### **WHP CHP Technical Potential by State**

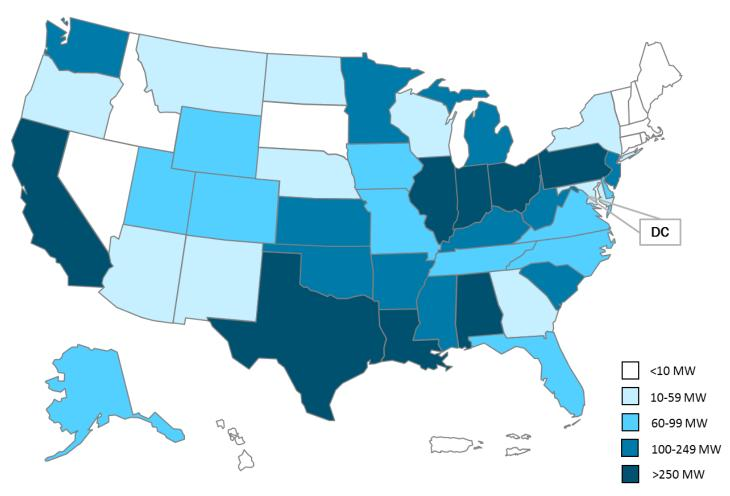
State	# of Sites	Potential (MW)	State	# of Sites	Potential (MW)
Alabama	35	251	Missouri	15	85
Alaska	7	73	Montana	7	58
Arizona	4	28	Nebraska	9	39
Arkansas	11	162	Nevada	2	7
California	62	729	New Jersey	10	106
Colorado	32	84	New Mexico	28	43
Connecticut	1	0	New York	13	50
Delaware	2	60	North Carolina	14	82
Florida	13	65	North Dakota	9	10
Georgia	7	14	Ohio	38	307
Hawaii	2	7	Oklahoma	70	165
Idaho	1	2	Oregon	5	29
Illinois	25	353	Pennsylvania	52	402
Indiana	27	473	Rhode Island	1	0
Iowa	16	88	South Carolina	12	156
Kansas	21	122	South Dakota	3	8
Kentucky	18	211	Tennessee	16	82
Louisiana	93	782	Texas	244	1,432
Maine	3	4	Utah	21	61
Maryland	4	40	Virginia	11	65
Massachusetts	3	3	Washington	14	138
Michigan	36	154	West Virginia	14	148
Minnesota	12	123	Wisconsin	15	57
Mississippi	9	176	Wyoming	38	91
			Total	1,105	7,624

Source: "Combined Heat and Power (CHP) Technical Potential in the United States", March 2016, energy.gov/chp-potential





### **WHP CHP Technical Potential by State**



Source: "Combined Heat and Power (CHP) Technical Potential in the United States", March 2016, energy.gov/chp-potential





### **WHP Technical Potential by Application**

Application	# of Sites	Potential (MW)
Mining	14	23
Oil/Gas Extraction	427	538
Food Processing	19	8
Beverage and Tobacco	2	0.3
Lumber and Wood	2	1
Paper	17	5
Chemicals	64	92
Petroleum Refining	176	3,593
Stone/Clay/Glass	255	1,173
Primary Metals	116	2,186
Machinery/Computer Equip.	2	4
Transportation Equip.	1	2
Other	10	0.3
Total	1,105	7,624

Source: "Combined Heat and Power (CHP) Technical Potential in the United States", March 2016, energy.gov/chp-potential





# **Case Studies**





### Project Snapshot 1:

# Waste heat to power and process heat, Port Arthur, TX

Application/Industry: Petroleum Refining Capacity: 5 MW Equipment: Waste heat recovery boilers; back pressure steam turbine Fuel Type: Waste heat Thermal Use: Steam and electricity generation Installation Year: 2005 Environmental Benefits: CO2 emissions reduced by 159,000 tons/year

Testimonial: "Through the recovery of otherwise-wasted heat to produce high pressure steam for crude oil processing, Port Arthur Steam Energy LLP has demonstrated exceptional leadership in energy use and management."

- U.S. Environmental Protection Agency, in giving the 2010 Energy Star Award









### Project Snapshot 2:

### Flare Gas to Electricity Bakken, ND

Application/Industry: Oil and Gas Extraction

Capacity (MW): 65 kW

Equipment: ElectraTherm Organic Rankine Cycle Power + hot water boiler

Fuel Type: Flare Gas

Thermal Use: Electricity generation

Installation Year: 2015

Environmental Benefits: CO avg% reduction: 89.1 NOx avg% reduction: 48.1 VOC avg % reduction: 92.8 **Testimonial:** "It proves that using 100-yearold boiler technology and some newer technology married together is a good simple offering to produce electricity – Hess "









### Project Snapshot 3:

### Williams Ignacio Gas Plant Durango, CO

Application/Industry: Oil and Gas Extraction Capacity (MW): 6.2 MW Power Output: 43,800 MWh per year

Prime Mover: Steam turbine

Fuel Type: WHP

Electrical Use: Waste heat from turbines

drives centrifugal compressors

Installation Year: 1984, upgraded 2014

Emissions Savings: 2,480 tons per year

- Nitrogen oxides (NOx) reduced 88%
- Carbon oxides (CO) reduced 48%
- Volatile Organic Compounds (VOC) reduced 82%
- Particular matter (PM) reduced 59%







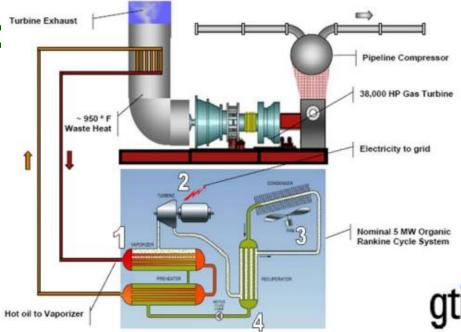
Steam Turbine Waste Heat Recovery Facility provides compression, dehydration and natural gas liquids recovery and produces liquefied natural gas (LNG) as part of the company's San Juan Gathering System. A recycled energy system captures waste heat from the compression process and uses it to generate electricity.

### Project Snapshot 4:

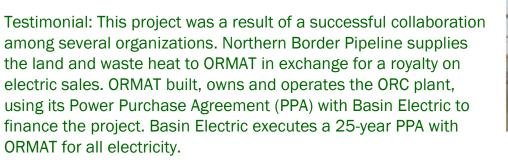
### **Northern Border Pipeline**

St. Anthony, ND

Application/Industry: Midstream Capacity (MW): 5.5 MW Equipment: Organic Rankine Cycle Ormat Fuel Type: Waste Heat Thermal Use: Electricity generation Installation Year: 2006 Annual Emissions Reductions: 27,600 tons of CO<sub>2</sub> 34,500 kg of NO<sub>x</sub> 124,200 kg of SO<sub>2</sub> Estimated Savings : \$600,000 per year









Source: <u>http://www.midwestchptap.org/profiles/</u> <u>ProjectProfiles/NorthernBorderPipeline.pdf</u>

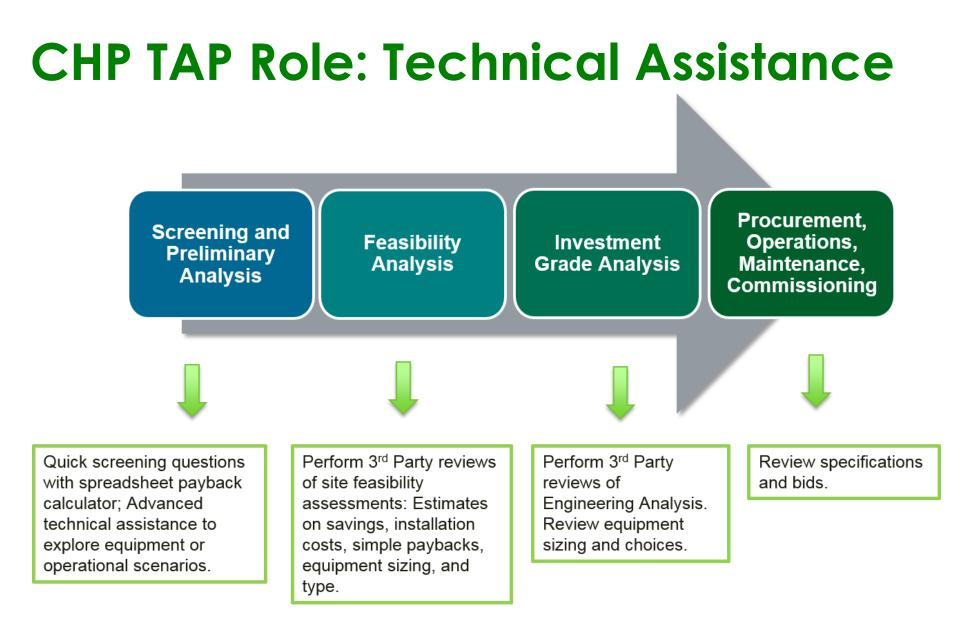




# How to Implement a WHP Project with the Help of CHP TAP












## **CHP Project Resources**

#### **DOE Project Profile Database**



#### energy.gov/chp-projects

## EPA dCHPP (CHP Policies and Incentives Database)



https://www.epa.gov/chp/dchppchp-policies-and-incentivesdatabase






## **CHP Project Resources**

#### DOE CHP Technologies Fact Sheet Series

#### Good Primer Report



#### www.energy.gov/chp-technologies



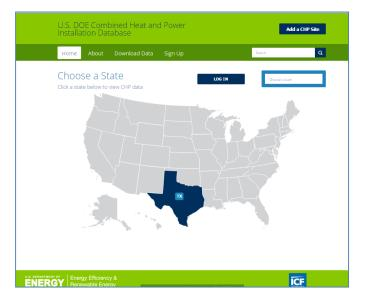
#### www.eere.energy.gov/chp



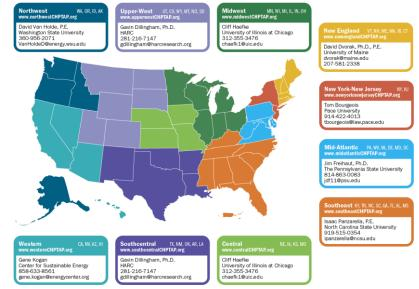


## **CHP Project Resources**

#### DOE CHP Installation Database (List of all known CHP systems in U.S.)



### Low-Cost CHP Screening and Other Technical Assistance from the CHP TAP



#### energy.gov/CHPTAP

#### energy.gov/chp-installs







Resources are available to assist in developing WHP Projects.

### **Contact the Southcentral CHP TAP to:**

- Perform CHP and WHP Qualification Screening for a particular facility
- Advanced Technical Assistance
- Identify existing CHP sites for Project Profiles





# Summary

- WHP gets the most out of waste heat flows, enabling
  - Higher overall utilization efficiencies
  - Reduced environmental footprint
  - Reduced operating costs
- CHP and WHP can be used in different strategies, including critical infrastructure resiliency and emergency planning
- Proven technologies are commercially available and cover a full range of sizes and applications





# Thank You



### Carlos Gamarra, Ph.D., P.E.

Assistant Director of Southcentral CHP TAP cgamarra@harcresearch.org



