


### Initiative Purpose, Goals & ORCID Survey Update





## AN ORCID ID CAN DISAMBIGUATE YOUR SCHOLARLY WORKS





# Persistent Identifiers (PIDs) are REQUIRED

S

~

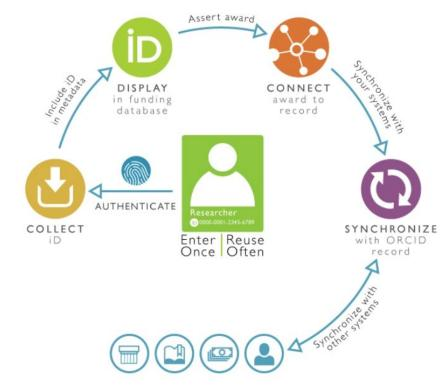
ш

Δ

z

ш.,

- Federally funded grants require you to have a persistent identifier (PID)
- An ORCID iD is a persistent identifier, and meets that requirement.
- ORCID iDs are already required for the following federal agencies:
  - National Institute of Health (NIH)
  - Agency for Healthcare Research and Quality (AHRQ)
  - Center for Disease and Control Prevention (CDC)
  - National Science Foundation (NSF)





# **ORCID INITIATIVE GOAL** is 100% Full-Time Faculty Participation!

- 1. CreateanORCID iD
- Affiliate your ORCID iD with the Jniversity of Houston
- Link your ORCID iD withScopus & InCites(Web of Science)

## Helpful Resources:

- ★ <u>UH ORCID Initiative Resource W ebpage</u>
- ★ <u>Step-by-Step ORCID Registration Directions</u>





## **CREATE. AFFILIATE. LINK**

#### ★ CREATE

• Go to<u>orcid.org/register</u> and create an ORCID iD

### ★ AFFILIATE

 Select+Add and identify the University of Houston as your current employer



<ul> <li>Employment (1)</li> </ul>	Add = Sort
University of Houston: Houston, Texas, US	● Everyone ▼
2024-01-02 to present   Program Director II (Institutional Research and Effectiveness) Employment	Show more detail
Source: 🕒 Sydney Nicole Baker	Ō



## **CREATE. AFFILIATE. LINK**

### ★ LINK your ORCID iD to Scopus & Web of Science (InCites)

#### Scopus - Import to ORCID Record

- 1. Log in to your ORCID record.
- 2. Under the Works section
- 3. Select "+Add" and then "Search & link."

✓ Works (0)	🕀 Add 📃 Sort
Add your research outputs such as publications, data sets, conference presentations and more. Learn more about adding works to your ORCID record	Search & link
	Add DOI
	Add PubMed ID
	Add BibTeX
	Add manually

#### Clarivate InCites (Web of Science) - Import to ORCID Record

- 1. Log in to your Clarivate InCites (Web of Science) account.
- 2. Select your name in the top right-hand corner of the screen and select "Settings."
- 3. Select "Account Settings" in the left sidebar
- 4. Select "Connected accounts."


#### Account sign in & security

You can manage emails, create or change your password, connect sign in methods, and request deletion of your account.

Your account sign in & security changes will apply across Clarivate products.

Personal Email Password Connected accounts Delete/merge account	Personal	Email	Password	Connected accounts	Delete/merge account
---	----------	-------	----------	--------------------	----------------------

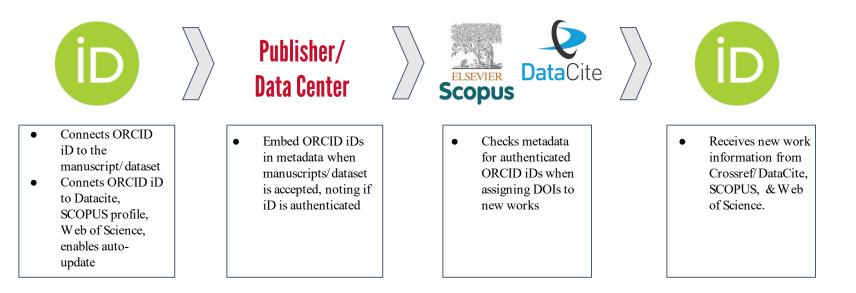
5. Select the "Connect" button next to the ORCiD icon.





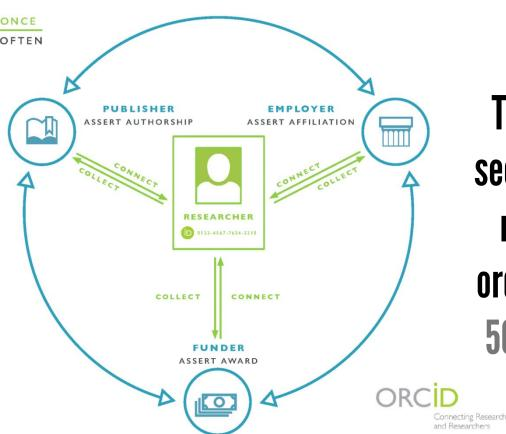
## **Auto-Updates to a Researchers Workflow**

★ Enables researchers to save time, preserve metadata quality, and support transparency and trust in research information









The ORCID Initiative seeks to increase UH's research output in order to become a Top **50** Public University!





ORCID Survey Link https://universityofhouston.iad1.qualtrics.com/jfe/form/SV\_b72jpW3zkHWhxDE



# **Contact Information**

## Sydney Baker

Title: Program Director

**Department:** Institutional Research & Effectiveness

Email: <a href="mailto:snbaker@central.uh.edu">snbaker@central.uh.edu</a>

Building : Ezekiel Cullen

Room # 502L