Type: Saturn Cutof	ff 2 LED				Qty:				
Saturn Cutof Order Code: <u>SA</u> <u>SAC2L</u> Serie	ff 2 LED								
SAC2LSerie									
	AC2L	1		40 ⁻ 14	4_ ⁻ _ BK		- CN1963	03	
Opti)rder Code:	Series	Height	Finish	Opt	ions	
	tics R1 Type I	R2 Type II	R3 Type III	R3W Type III (Wide)	R4 Type IV	R5R Type V (Round)	R5S Type V (Square)	R5Q Type V (Rectangular)	
1 Mou	ounting 1 Single								
Ligh	ght Engine 564 39W/		'00 5G105 6537lm 94W/9101	lm					
40 CCT	T 40	<, 90CRI							
14 Pow Leng	wer Cord 14 ngth ^{14′}								_
BK Finis	ish BK Black								
Volte	120 120V	208 208V	240 240V	277 277∨					_
CN196303 Cust	stom SAC	SAC2L, Gen5, 4000K, 90CRI, LED Light Engine							
Opti	tions HS* House (180°)	e Side Shield					* For special use to light fixtures to a building. C optics Type I, II,	located close ompatible with	
Product Modification Please list modification requirements]	Approvals
NRTL 5. IP65									

Date:

Selux Corporation © 2024, T 845-834-1400, 800-735-8927, F 845-834-1401, www.selux.us In a continuing effort to offer the best product possible, we reserve the right to change, without notice, specifications or materials that in our opinion will not alter the function of the product. Specification sheets found at www.selux.us are the most recent versions and supercede all other printed or electronic versions.

Page 1 of 5 (Rev. 07/2024) SAC2L_AT535UoHCampus_v0.4

	Custom Campus Star		selux
Type: Pole		Qty:	
AT535188	5''-31/2''		
Round Ta	pered Alu	ıminum Pole	
Order Code:	AT535188 - 13	- <u>BK</u> - <u>BC</u> - <u>HB</u> - <u>CN226590A</u>	Π
AT535188	Series	AT535188 5″-3½″ Round Tapered Aluminum Pole	
13	Height	13 13'	
ВК	Finish	BK Black	
BC	Base Cover	BC	
		Aluminum Base Cover	
НВ	Custom	Hinged Pole	
CN226590A	Custom	CN226590A Project Specific Base Cover for University of Houston Campus Standard	
	Option	REC GFCI Receptacle with Weatherproof Cover	
	Option	PC Photocell PC - CN205065 - Use of photocells requires written approval of UH Facilities Planning and Electrical Shop	
	Option	2BBA24* * For limited use only - restricted to light poles	
		24" Breakaway Banner Arms along campus roads and along combined if a lanes/pedestrian ways. The dadition of banner arms requires approval of the University Architect and the Division of University Marketing and Communications. Only two banner arms (one banner) are permitted on a pole.	
			\bigcirc
Product Modif	ïcations		Approvals
Please list modification re	equirements for review by fo	actory:	

Date:

Selux Corporation © 2024, T 845-834-1400, 800-735-8927, F 845-834-1401, www.selux.us In a continuing effort to offer the best product possible, we reserve the right to change, without notice, specifications or materials that in our opinion will not alter the function of the product. Specification sheets found at www.selux.us are the most recent versions and supercede all other printed or electronic versions.

NRTL Wetes 5 ILEDWARRAN

ida

UNION MADE BEWLOCAL 383

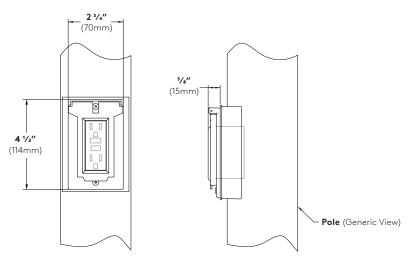
IP65 Rohs

Page 2 of 5 (Rev. 07/2024) SAC2L_AT535UoHCampus_v0.4

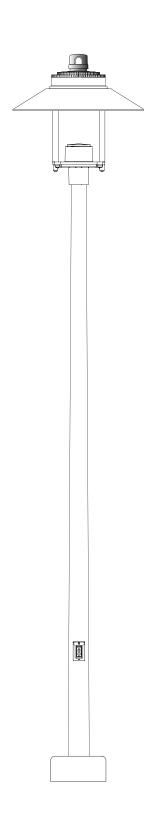
Optional Accessories

GFCI Receptacle (REC)

120V 15A GFCl duplex receptacle with weather-proof, self-closing cover; located 36" (915mm) from base of pole, inline with handhole. Receptacle is intended only for portable tools or other portable equipment to be connected to outlet only when attended by operating personnel.



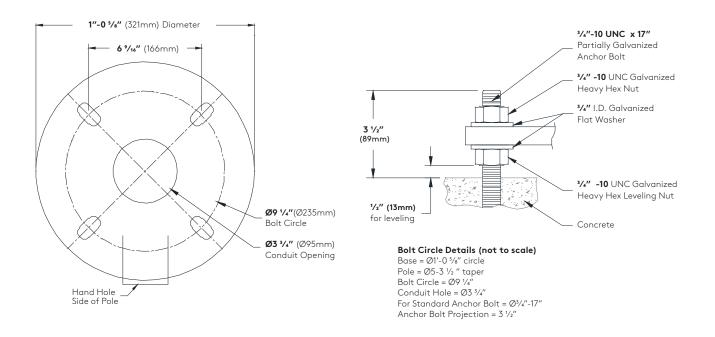
Cover show in closed position



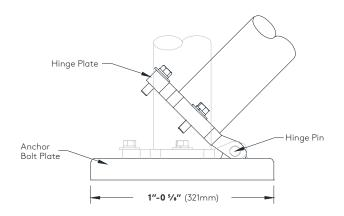
Bolt Circle

Anchor Bolt Detail

Use caution when setting anchor bolts. Bolts must be vertically straight and centered on dimensions shown.



Anchor Bolt Hinge Plate Detail

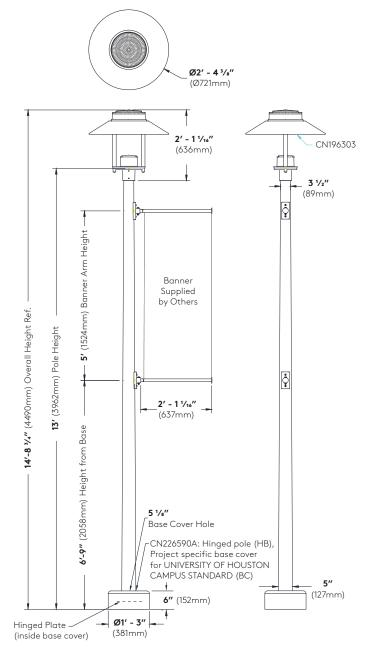


Selux Corporation © 2024, T 845-834-1400, 800-735-8927, F 845-834-1401, www.selux.us

In a continuing effort to offer the best product possible, we reserve the right to change, without notice, specifications or materials that in our opinion will not alter the function of the product. Specification sheets found at www.selux.us are the most recent versions and supercede all other printed or electronic versions. selux

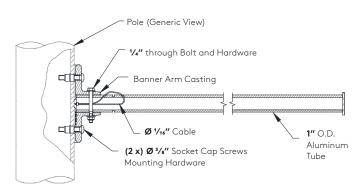
selux

Fixture and Pole Details



Note: Base cover shall rest directly on top of concrete footing and fully cover anchoring hardware. Adjust leveling nuts and trim excess anchor bolt projection as required.

Breakaway Banner Arm Detail



Selux Corporation © 2024, T 845-834-1400, 800-735-8927, F 845-834-1401, www.selux.us In a continuing effort to offer the best product possible, we reserve the right to change, without notice, specifications or materia

In a continuing effort to offer the best product possible, we reserve the right to change, without notice, specifications or materials that in our opinion will not alter the function of the product. Specification sheets found at www.selux.us are the most recent versions and supercede all other printed or electronic versions.