
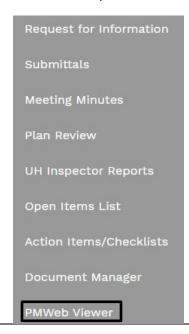
Using PMWeb Viewer	
	Osing i wived viewer
Overview: Pl	M Web viewer provides an opportunity to edit attachments within
PM web. This	s is a very high level overview of using PM Web Viewer
Reference: n/	/a

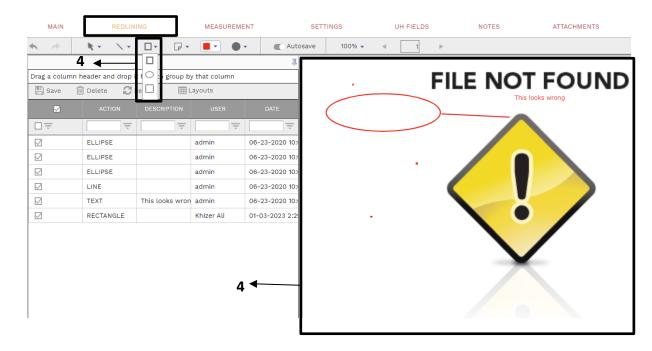
1- Select FORMS.



2- Select **PMWeb Viewer**, listed under the forms record.



- **3-** Use the PROJECT NAME column to get a list of records that can be redlined.
- 4- Select the record to add comments.
- 5- Select the **Redline** tab Pick a symbol from the header. Click & drag on picture.



6- Select page **icon** in the header & select **Text** to add comments, automatically saves on exit.

